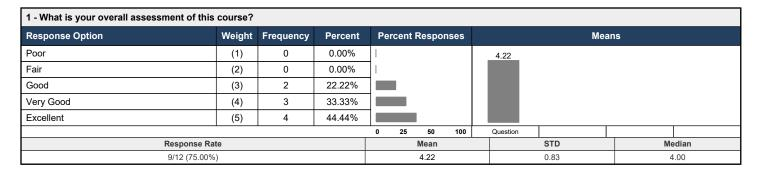
Course: ECONS4465_001_2023_2-PUBLICECONOMICS: ECONS4465_001_2023_2 - PUBLIC ECONOMICS

Instructor: Tushar Kundu
Response Rate: 9/12 (75.00 %)



2 - What are the course's strengths? In what ways might it be improved? In answering this question, you might address the value of readings and assignments, the structure of the course, the contribution of the course to your knowledge of the subject matter and to the development of your analytical and reasoning skills, etc. We encourage you to use specific examples where possible.

Response Rate 9/12 (75%)

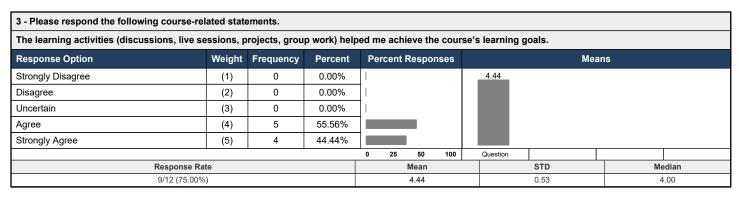
- This course is very organized to increase the active participation of the student.
- The professor is inspiring and caring for students.
- · good pace of learning
- .
- Its ability to make complex information, that is both elaborate while also practical is a key strength to this course. The only way it can be improved isn't a problem with the course but with the summer session itself. Everything was condensed down to 6 weeks with 3 hour classes twice a week.
- · Very well structured and achieved the learning goals within a limited time
- I like how we are tasked with assignments such as presentations because I have the chance to apply the knowledge that I learned in class to the real-world applications/ topics.
- $\bullet \ \, \text{Strengths: Class durations Homework sets Improvement: More example problems 1-2 quizzes}$
- · Highly interactive and well adjusted course. Structure, progression etc. are great and I enjoyed it a lot. Great to have the open question at the beginning of class.

3 - Please respond the following course-related statements.											
The learning goals and structure were made apparent to me.											
Response Option	Weight	Frequency	Percent	Perc	cent F	Respor	ises		Mea	ns	
Strongly Disagree	(1)	0	0.00%	1				4.67			
Disagree	(2)	0	0.00%	1							
Uncertain	(3)	0	0.00%	1							
Agree	(4)	3	33.33%								
Strongly Agree	(5)	6	66.67%								
				0	25	50	100	Question			
Response Ra	te					Mean			STD	Me	edian
9/12 (75.00%)					4.67			0.50	Į.	5.00

3 - Please respond the following course-related statements.											
The course materials (readings, videos, handouts) helped me achieve the course's learning goals											
Response Option	Weight	Frequency	Percent	Pe	rcent F	Respons	ses		Mea	ıns	
Strongly Disagree	(1)	0	0.00%					4.67			
Disagree	(2)	0	0.00%	1							
Uncertain	(3)	0	0.00%	1							
Agree	(4)	3	33.33%								
Strongly Agree	(5)	6	66.67%								
		0	25	50	100	Question					
Response	Response Rate								STD	Me	edian
9/12 (75.0					4.67			0.50	į	5.00	

Course: ECONS4465_001_2023_2-PUBLICECONOMICS: ECONS4465_001_2023_2 - PUBLIC ECONOMICS

Instructor: Tushar Kundu 9/12 (75.00 %) **Response Rate:**



3 - Please respond the following course-related statements.												
Course assignments (exams, quizzes, papers) helped me to achieve the course's learning goals.												
Response Option	Weight	Frequency	Percent	Perc	ent Re	espon	ses		Mea	ns		
Strongly Disagree	(1)	0	0.00%	1				4.56				
Disagree	(2)	0	0.00%	1								
Uncertain	(3)	0	0.00%	1								
Agree	(4)	4	44.44%									
Strongly Agree	(5)	5	55.56%									
				0	25	50	100	Question				
Resp	Response Rate								STD	Me	edian	
9/12			4	4.56 0.53 5.00					5.00			

3 - Please respond the following course-related statements.												
I would recommend this course to another student.												
Response Option	Weight	Frequency	Percent	Pe	rcent l	Respo	nses		Меа	ans		
Strongly Disagree	(1)	0	0.00%	1				4.56				
Disagree	(2)	0	0.00%	1								
Uncertain	(3)	0	0.00%	1								
Agree	(4)	4	44.44%									
Strongly Agree	(5)	5	55.56%									
	•			0	25	50	100	Question				
R	esponse Rate					Mean			STD	Me	edian	
9		4.56 0.53 5.00					5.00					

4 - What did you learn - in terms of knowledge, skills or perspectives - in this course? Response Rate 9/12 (75%)

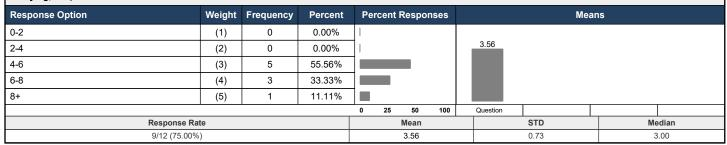
- How to assess the effect of the tax on our economy
- I learned the U.S. income system, negative income tax, earned income tax credit.
- tax policies, effects on society and specifically impact on the US
- Understanding the ways in which changes in tax rates affect the market, yourself, and society as a whole. How and what the government will tax for, how people and businesses avoid certain taxes,
- · Various public economics theories and their applications in public policy
- I understand more about social welfare, taxes, and government responsibilities in more details.
- Tax structure Analytical understanding of how taxes affect people's lives and the economy as a whole
- Learned about the impacts of various policy measures on the economy and society to a lesser extent. Helped me more deeply understand the various second-hand effects, e.g. impacts of minimum wage on divorce rates, that policy measures can have

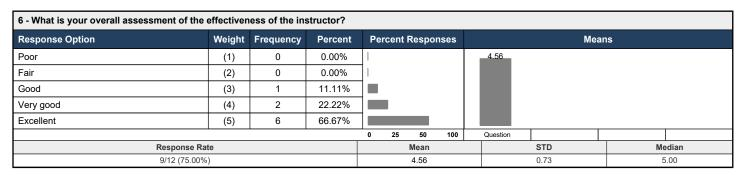
Course: ECONS4465_001_2023_2-PUBLICECONOMICS: ECONS4465_001_2023_2 - PUBLIC ECONOMICS

Instructor: Tushar Kundu

Response Rate: 9/12 (75.00 %)

5 - How many hours a week did you devote to this course? (Note: Please include all time spent on this class outside of class time - readings, assignments, studying, etc.)





7 - Please evaluate your faculty instructor. What are the instructor's strengths? In what ways might their teaching be improved? In answering this question, you might address the clarity of the lectures or presentations and their relationship to the other elements of the course, the ability of the instructor to generate enthusiasm and facilitate discussion, the quality of feedback, availability, the timeliness of the return of assignments, etc.

Response Rate 9/12 (75%)

- He is very kind and try to give more information by researching the updated data
- He speaks clearly without any accent. The teaching materials are well prepared.
- great teacher, patient, kind and understanding
- .
- He was very personable, understanding, and informative. He managed to break down complex ideas into a much more relatable segments. Tushar was a great teacher and his methods don't need much improving.
- He is very organized, explains well, encourages discussion in class and most importantly transmits information without making us feeling overwhelmed with a lot of content during 6 weeks. He was a great teacher, thank you Tushar!
- Professor was very kind and patient and welcomed any questions during class and would also follow up to clarify confusing concepts.
- Excellent presenter Approachable Understanding
- Very knowledgeable about the subject matter and truly adjusts to the speed of students. Cares about students really understanding the subject and was always available to help.

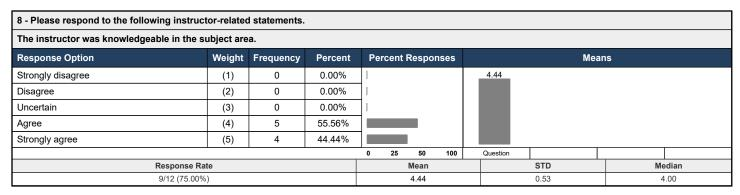
8 - Please respond to the following instructor-related statements.

The instructor's teaching methods helped me achieve the course's learning goals

The instructor's teaching methods helped	ne instructor's teaching methods helped the achieve the course's learning goals.												
Response Option	Weight	Frequency	Percent	Pe	rcent	Respo	nses			Me	ans		
Strongly disagree	(1)	0	0.00%					4.6					
Disagree	(2)	0	0.00%										
Uncertain	(3)	0	0.00%	1									
Agree	(4)	3	33.33%										
Strongly agree	(5)	6	66.67%										
				0	25	50	100	Ques	ion				
Response Ra	te					Mean				STD	M	edian	
9/12 (75.00%)						4.67				0.50		5.00	

Course: ECONS4465_001_2023_2-PUBLICECONOMICS: ECONS4465_001_2023_2 - PUBLIC ECONOMICS

Instructor: Tushar Kundu
Response Rate: 9/12 (75.00 %)



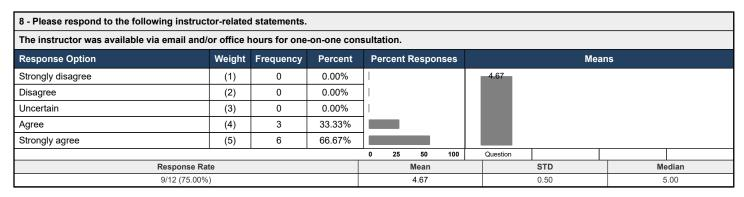
8 - Please respond to the following instructor-related statements.												
The instructor encouraged useful participation and collaboration with fellow students through discussion and other activities.												
Response Option	Response Option Weight Frequency Percent Percent Responses Means											
Strongly disagree	(1)	0	0.00%	1				4.78	_			
Disagree	(2)	0	0.00%									
Uncertain	(3)	0	0.00%	1								
Agree	(4)	2	22.22%									
Strongly agree	(5)	7	77.78%									
		0	25	50	100	Questi	on					
	Response Rate					lean				STD	Me	edian
	9/12 (75.00%)					4.78 0.44 5.00						5.00

8 - Please respond to the following instructor-related statements.											
I understood how the instructor graded my assignments.											
Response Option	Weight	Frequency	Percent	Pe	rcent l	Respo	nses		Mea	ans	
Strongly disagree	(1)	0	0.00%	1				4.56			
Disagree	(2)	0	0.00%	1							
Uncertain	(3)	0	0.00%	1							
Agree	(4)	4	44.44%								
Strongly agree	(5)	5	55.56%								
	•			0	25	50	100	Question			
Re	sponse Rate			Mean					STD	Me	edian
9/	9/12 (75.00%)					4.56			0.53		5.00

8 - Please respond to the following instructor-related statements.												
The instructor provided timely and useful feedback on my assignments.												
Response Option	Weight	Frequency	Percent	Percent R	espon	ses		Mea	ns			
Strongly disagree	(1)	0	0.00%				4.56					
Disagree	(2)	0	0.00%	1								
Uncertain	(3)	0	0.00%	1								
Agree	(4)	4	44.44%									
Strongly agree	(5)	5	55.56%									
	•			0 25	50	100	Question					
Re		Mean ST				STD	Me	edian				
9/12 (75.00%)					4.56			0.53		5.00		

Course: ECONS4465_001_2023_2-PUBLICECONOMICS: ECONS4465_001_2023_2 - PUBLIC ECONOMICS

Instructor: Tushar Kundu Response Rate: 9/12 (75.00 %)



9 - What is your overall assessment of the effectiveness of the teaching assistant?												
Response Option	Weight	Frequency	Percent	Pe	rcent	Respoi	nses		Mea	ins		
Poor	(1)	0	0.00%	1								
Fair	(2)	0	0.00%	1								
Good	(3)	0	0.00%	1								
Very good	(4)	0	0.00%	1								
Excellent	(5)	0	0.00%	1				0.00				
				0	25	50	100	Question				
Response Rate						Mean			STD	Me	edian	
0/12 (0.00%)						0.00 0.00 0.00					0.00	

10 - Please evaluate your teaching assistant. What are the TA's strengths? In what ways might their teaching be improved? In answering this question, you might address the clarity of the lectures or presentations and their relationship to the other elements of the course, the ability of the TA to generate enthusiasm and facilitate discussion, the quality of feedback, availability, the timeliness of the return of assignments, etc.

Response Rate 0/12 (0%)

11 - Please respond to the following teaching assistant-related statements.													
The TA's teaching methods he	The TA's teaching methods helped me achieve the course's learning goals.												
Response Option	Weight	Frequency	Percent	Perc	ent R	espons	es		Mea	ns			
Strongly disagree	(1)	0	0.00%	1									
Disagree	(2)	0	0.00%	1									
Uncertain	(3)	0	0.00%	1									
Agree	(4)	0	0.00%	1									
Strongly agree	(5)	0	0.00%	1									
N/A	(0)	0	0.00%	1				0.00					
		0	25	50	100	Question							
	Response Rate				N	lean	STD		STD	Me	edian		
	0/12 (0.00%)				(0.00			0.00	(0.00		

Course: ECONS4465_001_2023_2-PUBLICECONOMICS: ECONS4465_001_2023_2 - PUBLIC ECONOMICS

Instructor: Tushar Kundu

Response Rate: 9/12 (75.00 %)

11 - Please respond to the following teaching assistant-related statements.												
The TA was knowledgeable in the subject area.												
Response Option	Weight	Frequency	Percent	Percent Respon	ses		Mea	ıns				
Strongly disagree	(1)	0	0.00%	1								
Disagree	(2)	0	0.00%	1								
Uncertain	(3)	0	0.00%	1								
Agree	(4)	0	0.00%	1								
Strongly agree	(5)	0	0.00%	1								
N/A	(0)	0	0.00%	1		0.00						
				0 25 50	100	Question						
Respons	Rate			Mean			STD	Me	edian			
0/12 (0.00%) 0.00 0.00 0.00												

11 - Please respond to the following teaching assistant-related statements.												
The TA encouraged useful participation and collaboration with fellow students through discussion and other activities.												
Response Option	Weight	Frequency	Percent	Percent	Response	s		Mea	ans			
Strongly disagree	(1)	0	0.00%	1								
Disagree	(2)	0	0.00%	1								
Uncertain	(3)	0	0.00%	1								
Agree	(4)	0	0.00%	1								
Strongly agree	(5)	0	0.00%	1								
N/A	0.00%				0.00							
	•			0 25	50 1	00	Question					
Re	sponse Rate			Mean			STD	Me	edian			
(0.00			0.00	(0.00				

11 - Please respond to the following teaching assistant-related statements.											
I understood how the TA graded my assignments.											
Response Option	Weight	Frequency	Percent	Percent	Respon	ses		Mea	Means		
Strongly disagree	(1)	0	0.00%	1							
Disagree	(2)	0	0.00%								
Uncertain	(3)	0	0.00%]							
Agree	(4)	0	0.00%]							
Strongly agree	(5)	0	0.00%]							
N/A	(0)	0	0.00%]			0.00				
				0 25	50	100	Question				
Response Rate				Mean			STD		Median		
0/12 (0.00%)					0.00			0.00		0.00	

Response Option			The TA provided timely and useful feedback on my assignments.										
	Weight	Frequency	Percent	Perc	ent Res	sponse	s	Means					
Strongly disagree	(1)	0	0.00%	1									
Disagree	(2)	0	0.00%	1									
Uncertain	(3)	0	0.00%	1									
Agree	(4)	0	0.00%	1									
Strongly agree	(5)	0	0.00%	1									
N/A	(0)	0	0.00%	1				0.00					
	•			0	25 5	50 1	00	Question					

Course: ECONS4465_001_2023_2-PUBLICECONOMICS: ECONS4465_001_2023_2 - PUBLIC ECONOMICS

Instructor: Tushar Kundu

Response Rate: 9/12 (75.00 %)

11 - Please respond to the following teaching assistant-related statements.											
The TA was available via email and/or office hours for one-on-one consultation.											
Response Option	Weight	Frequency	Percent	Percen	t Respons	es	Means				
Strongly disagree	(1)	0	0.00%	1							
Disagree	(2)	0	0.00%	1							
Uncertain	(3)	0	0.00%	1							
Agree	(4)	0	0.00%	1							
Strongly agree	(5)	0	0.00%	1							
N/A	(0)	0	0.00%	1			0.00				
	•	•	•	0 25	50	100	Question				
Response Rate					Mean		STD		Median		
0/12 (0.00%)					0.00			0.00	0.00		